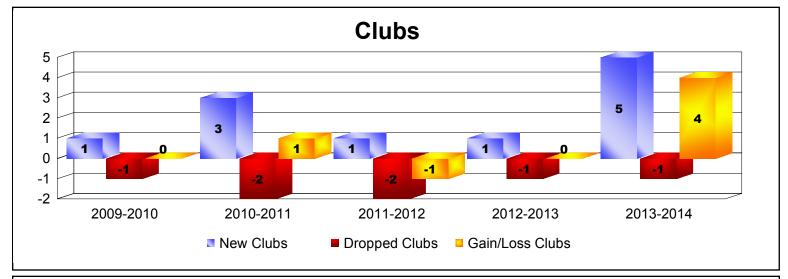
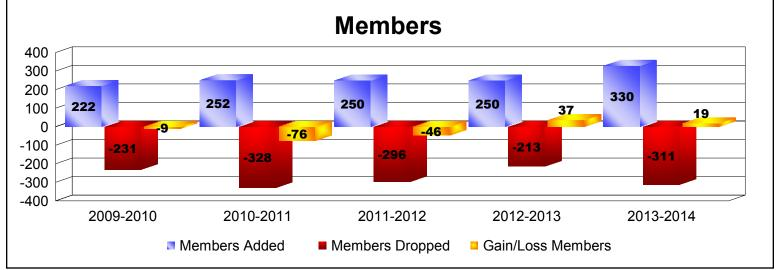
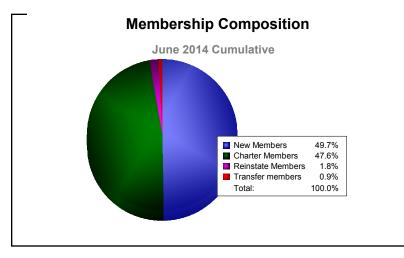
District 2 X3

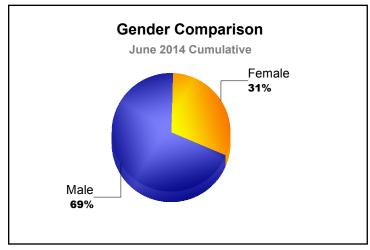
As of June 2014 Cumulative

Year	New Clubs	Dropped Clubs	Gain/ Loss Clubs	New Members	Charter Members	Reinstate Members	Transfer Members	Total Member Added	Total Members Dropped	Gain/ Loss Members
2009-2010	1	-1	0	172	32	6	12	222	-231	-9
2010-2011	3	-2	1	153	77	10	12	252	-328	-76
2011-2012	1	-2	-1	207	26	12	5	250	-296	-46
2012-2013	1	-1	0	204	27	5	14	250	-213	37
2013-2014	5	-1	4	164	157	6	3	330	-311	19
Average	2	-1	1	180	64	8	9	261	-276	-15









MBR0065 Page 1 of 1 9/2/2014 12:28:13PM